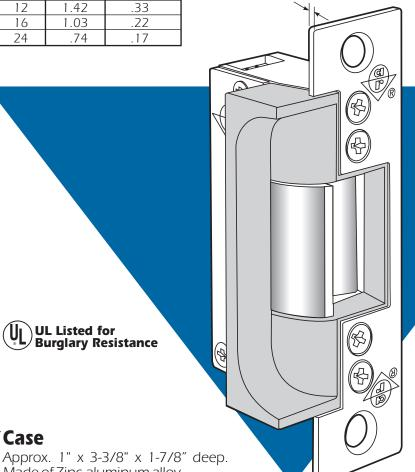
# **ELECTRIC STRIKES**

Available in 12, 16 or 24 volt AC and DC. DC and AC Continuous units are silent, AC intermittent units "buzz" on operation.

CURRENT DRAW/AMPS		
Volts	AC Int.	DC or AC Cont.
12	1.42	.33
16	1.03	.22
24	74	17



(Fits Standard Mounting Tab ANSI Prep) 3/32"



### 7170

ANSI/BHMA Type EO9321 (Grade 1) for Mortise Latches without Deadbolt By Others

Mounts in Wood or Hollow Steel Jambs

### Strike Opening

5/8" x 1-7/16" x 5/8" deep. Bolt retainer jaw is made of stainless steel. Strike accepts bolt of any of the following latchsets (or panic exit devices) when centered on strike:

ALL 3/4" THROW LATCHES REQUIRE 1/8" OR MORE DOOR GAP **ARROW** 861-1/2 871-1/2 **BEST** 30H SERIES BALDWIN 6000 SERIES CORBIN 528, 0548, 9200, 9300, 9500, 9700 FALCON M1000, M2000, M3000 LOCKWOOD T500, F500, B5100, 5500 MONARCH XXM, CVM, 11M **PRECISION** 820, 830 RUSSWIN 2000, 3000, 5000, 7000, T-7000, 1454 SCHLAGE "L" LATCHES **UNICAN** 1000 VON DUPRIN 34, 58, 7500 YALE 62

### ▼ Faceplate

**PATENTED** 

Measures 1-1/4" x 4-7/8". Faceplate is flat, with square corners. Available in a wide range of architectural finishes.

#### ▼ Fail Safe/Fail Secure

Field convertible from one mode to the other. However, AC intermittent solenoid must not be used continuously in either.

## **▼Strike Lip**

Case

**UL Listed for** 

**Burglary Resistance** 

Made of Zinc-aluminum alloy.

Basic 7170 strikes have lip of proper length for 1-3/4" thick door that closes flush with jamb edge. Where door thickness or jamb shape differs from this standard relationship, extended lip is available, specified by last dash number.

### Function

Remote electrical control of any door equipped with one of the Mortise Type latchsets listed above. Electrical actuation unlocks strike jaw, releasing latchbolt so door can be opened without operating latch itself. Extremely compact mechanism fits hollow jamb sections as shallow as 1-7/8". Fits prep for 7560AN/7860AN and 7570/7870.



260 Santa Fe Street Pomona, California 91767 (800) 872-3267 Fax:(800) 232-7329 www.adamsrite.com

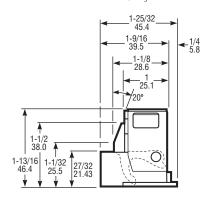


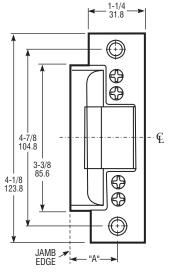
# 7170 Electric Strike

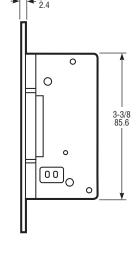
#### **DIMENSIONS**

#### **INCHES** MILLIMETERS

Nominal, subject to tolerance extremes.







STANDARD UNIT FITS DIM. "A" UP TO 1-1/16" (SEE DASH NO.)

MOUNTING BRACKETS

#### **HOW TO ORDER**

Specify quantity and the following information.
Order 4603 Rectifier and/or 4605 or 4606 Transformer separately. (4603 included with AC Cont.)

#### Voltage 12 Volt 16 Volt

24 Volt

5

#### **Current & Duty**

- 1 DC Continuous or Intermittent
- AC Continuous?
- 4 AC Intermittent

#### Features\*\*

- Std/Fail-Secure
- Fail-Safe
- Monitor/Fail-Safe Monitor/Fail-Secure

605-

#### **Finish**

- 628 Clear Anodized
- **605** Bright Brass
- 612 Satin Bronze
- **613** Oil Bronze
- 313 Dark Bronze Anod.
- \*\*Fail-secure can be field converted to **626** Satin Chrome
- 335 Black Anodized **625** Bright Chrome
  - 05

00

**50** 1.38"

01 1.50"

02

#### 10 2.63" 1.63" 03 1.75" 11 2.75" 2.88' 04 1.88" 12

Lip Extension (Dim."A")

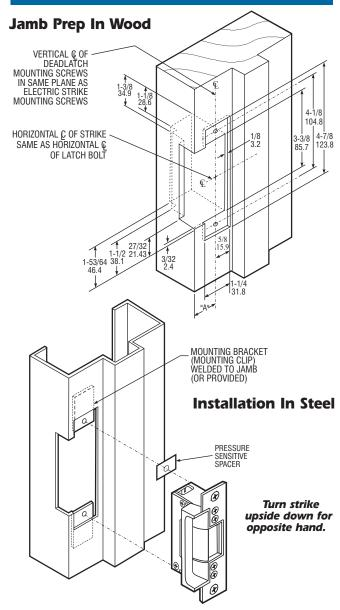
(Door Centerline to Jamb Edge)

1.06" or less **07** 2.25'

08 2.38" **09** 2.50"

#### 2.00" **13** 3.00" 06 2.13"

#### **INSTALLATION**



#### **STANDARD PACKAGE**

Individually boxed with mounting screws. Includes mounting brackets and adhesive shims for use where welded tabs are omitted.

#### **OPTIONS**

Available with two monitoring signal switches which sense whether latch bolt is in strike and whether strike jaw is blocked. Choice of voltage in AC and DC for intermittent or continuous duty. Available with extended strike lip (see chart). Specify assembled for either fail-secure (locked when unpowered) or failsafe (locked when powered) operation, but can be fieldconverted to the other mode.

**4603 Rectifier -** Converts AC to DC, installs in low voltage line between transformer and strike. Rated 2 amps. (200 PIV).

**4605 Transformer - Converts 120VAC to 24VAC. Rated 40** Volt-amp output assures plenty of power for strike release. Patented mounting bracket fits in knockout hole of standard junction boxes.

4606 Transformer - Plug-in version for standard wall outlet.

See separate specification sheet for more information on Strike options.

\*A DC strike with

rectifier attached for

fail-safe or vice-versa

use on AC current.